



Flexibility, innovation and safety for your work

01M5AISI STAINLESS STEEL 360° SWIVEL CRANE CAPACITY 500 KG





The counterbalanced crane 01M5AISI represents the most cost-effective and flexible solution for lifting and transporting loads whereas a high resistance to corrosion is requested. The cleanability of stainless steel makes it the first choice in hospitals, kitchens, food and pharmaceutical processing facilities. Thanks to its compact dimensions the crane 01M5AISI offers a great maneuverability even at full load and can be moved effortlessly in confined spaces. All components are made in Italy to ensure the highest construction quality and the absence of defects.

CERTIFICATION AND COMPLIANCE WITH REGULATIONS FOR THE PROTECTION AND SAFETY IN THE WORKPLACE



01M5AISI

CAPACITY 500 KG

COUNTERBALANCED SWIVEL CRANE HYDRAULIC LEVER CONTROLLED FAST LIFT DOUBLE ACTION PUMP –FINE CONTROL DESCENT KNOB

The crane 01M5AISI is equipped with a lever controlled fast and lightweight lift double action pump. The control descent knob make it possible to adjust the descent speed. The arm is extendable in 4 positions and an optional arm extension is available to get a maximum outreach of 1270mm.

The model 01M5AISI being a crane with manual lifting does not require a third-party certification according to current legislation or obligation of periodic checks.


Technical Data	UM	01M5AISI
Weight	[kg]	600
Max capacity	[kg]	500
Max pressure	[bar]	50
Tank capacity	[Litri]	2
Cylinder stroke	[mm]	470

The hydraulic system is equipped with a lock valve that prevents the load from falling in case of accidental breakage of the pipes and a rough valve that prevents overloading of the crane.

It is equipped with 2 high-capacity pivoting wheels with bumper mounts and parking brakes and with 2 fixed front wheels with bearings. Swivel hook type. Rotating Jib arm with 8 locking positions.

CAPACITY AND DIMENSIONS WITH STANDARD JIB ARM			
POS.	Length	Capacity	
		01M5AISI	
	[mm]	[kg]	
1	365	500	
2	500	420	
3	635	370	
4	770	320	

CAPACITY WITH STANDARD EXTENDED JIB ARM			
POS.	Length	Capacity	
		01M5AISI	
	[mm]	[kg]	
1	865	220	
2	1000	200	
3	1135	180	
4	1270	160	

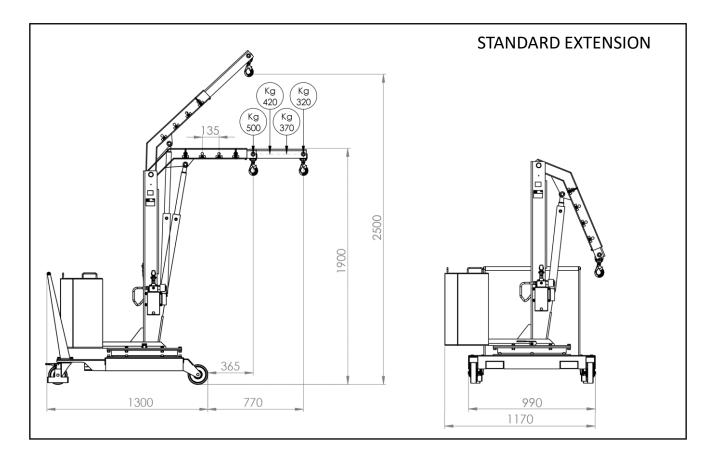


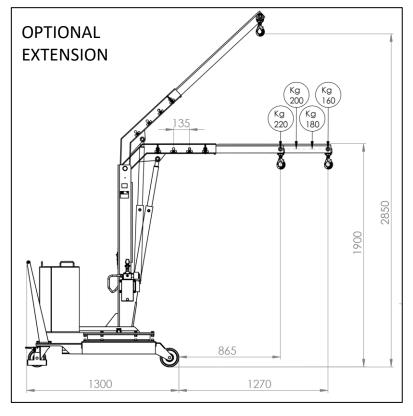
- FRAME AND COMPONENTS IN AISI304.
- PUMP AND TANK IN AISI316.
- PAINTED STEEL SLEWING RING WITH STAINLESS STEEL AISI304 PROTECTIVE CAP

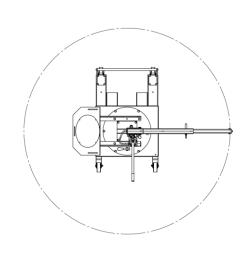


01M5AISI

TECHNICAL DRAWINGS, DIMENSIONS AND CAPACITIES



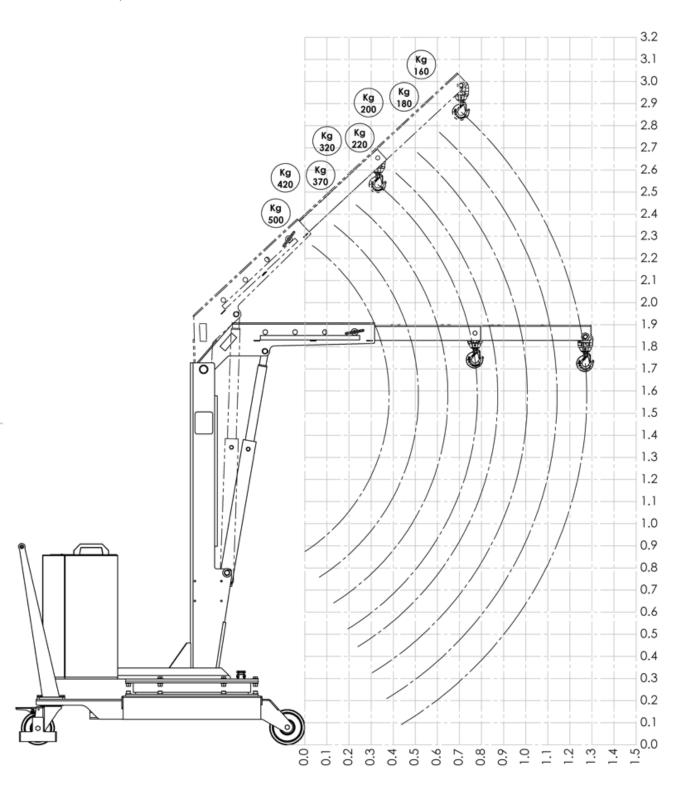






01M5AISI

TECHNICAL DRAWINGS, DIMENSIONS AND CAPACITIES







Flexibility, innovation and safety for your work

A COMPLETE RANGE

OF COUNTERBALANCED 360° SWIVEL CRANES FOR ANY APPLICATION SPECIAL CRANES AND CUSTOM PROJECTS ON DEMAND

IN COMPLIANCE WITH SAFETY REGULATIONS TO ENSURE YOUR PRODUCTIVITY

